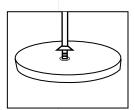
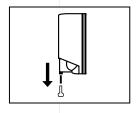
ASSEMBLY

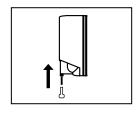


- 1. Insert pole into the hole in the base.
- 2. Turn pole clockwise until tight.

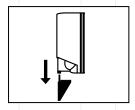
ATTACH SPEAKER



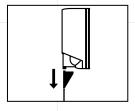
1. Remove rubber insert from speaker. Store for possible future use.



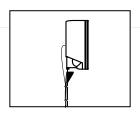
2. Replace with plastic insert supplied with FS400.



3. Attach speaker to support.



4. Place support and speaker on stand.



5. Use clips provided to attach speaker wire to the post.

OWNER'S GUIDE

PRODUCT SURROUND CINEMA SPEAKERS SERIES

MODEL NUMBER: **FS400**

DESIGN GOAL: Bring the thrill of live performance and movie sound to the home environment by calling on JBL's professional engineering leadership.

For use with these JBL systems: SCS150, JBL Cinema ProPack™ 600II

IJBL

PRO SOUND COMES HOME™

JBL Consumer Products

250 Crossways Park Drive, Woodbury, NY 11797 8500 Balboa Boulevard, Northridge, CA 91329 800-336-4JBL (4525) (USA only)

www.jbl.com 🗳

© 2001 JBL, Incorporated. JBL is a registered trademark of JBL, Incorporated.

H A Harman International Company

THANK YOU FOR CHOOSING JBL

For more than 50 years, JBL has been involved in every aspect of music and film recording and reproduction, from live performances to monitoring the recordings you play in your home, car or office.

We're confident that the JBL products you have chosen will provide all of the enjoyment you expected – and that when you think about purchasing additional audio equipment for your home, car or office, you will once again choose JBL.

JBL Consumer Products




Two speaker supports

l l

Two plastic inserts



Two weighted bases



Two floor-stand posts

Six wire clips

OWNER'S GUIDE

PRODUCT SURROUND CINEMA
LINE: SPEAKERS SERIES

MODEL NUMBER:

FS400

DESIGN GOAL: Bring the thrill of live performance and movie sound to the home environment by calling on JBL's professional engineering leadership.

For use with these JBL systems: SCS150, JBL Cinema ProPack™ 600II **YBL**